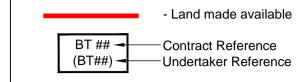
B1033200/CD/2700/BT/040 Rev 0


Notes:

- 1. The locations of private and publicly owned service and supply apparatus identified as existing, proposed, abandoned or temporary as shown on this drawing are purely indicative and for information only, and no guarantee is given to the completeness or accuracy of this information.
- 2. Prior to carrying out work in any part of the site, the Contractor shall be responsible for locating all existing service and supply apparatus, and agreeing the details of any required diversion and protection measures with the relevant Company or Landowner.
- 3. For details of existing undertaker apparatus refer to drawing series B1033200/CD/2700/EX/##.

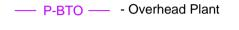
Legend:



Existing Apparatus:



Proposed Apparatus:



- Pole

— P-BTU — - Underground Plant

## Abandoned Apparatus:

— A-BTO — - Overhead Plant— A-BTU — - Underground Plant

Temporary Apparatus:

— T-BTO — - Overhead Plant

— T-BTU — - Underground Plant

0 14/05/13 For dialogue BA CDR BM JML

Rev Rev. Date Purpose of revision Drawn Checkd Rev'd Appro

95 Bothwell St, Glasgow, G2 7HX Tel:+44(0)141 243 8000 Fax:+44(0)141 226 3109 www.jacobs.com



Drawing

INDICATIVE DESIGN BT OPENREACH SHEET 40 OF 71

Drawing status

FOR DIALOGUE

Scale 1:1,250 @ A1 DO NOT SCALE

Jacobs No. B1033200

Drawing number Rev

B1033200/CD/2700/BT/040 0

This drawing is not to be used in whole or part other than for the intended purpose and project as defined on this drawing. Refer to the contract for full terms and conditions.