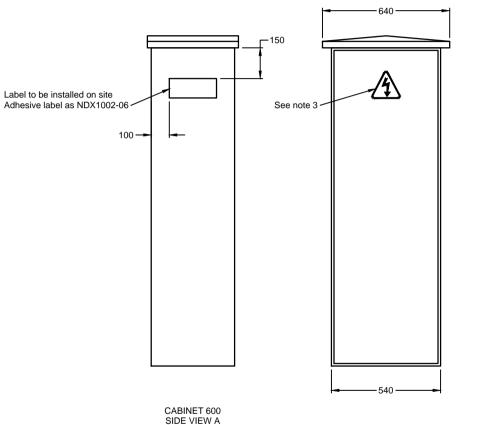
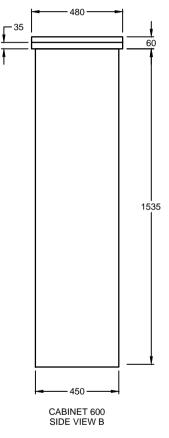
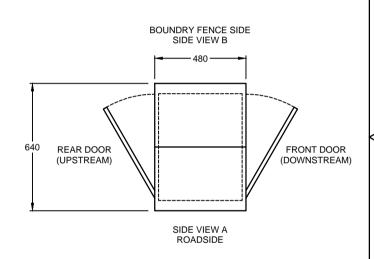
NOTES

- 1. Dimensions shown are typical.
- 2. Cabinet shall be installed on a standard 610 plinth and skirt.
- 3. Affix electrical hazard warning labels to both doors as NDX1002-06.





 ∇



TRANSPORT SCOTLAND

Note:

The NDX series of drawings represents non site specific installations of standard equipment and site layouts.

This drawing was generated on computer and must not be manually updated

TYPICAL SCOTTISH TYPE 600(S) CABINET - GENERAL ARRANGEMENT

	1	FIRST ISSUE		BD 13/08/10
	ISSUE	AME	NDMENTS	APPD/DATI
ORIGINAL DRAWING SIZE: 297 x 420	DRN	C.S.G.	CHKD B.D.	SCALE
ALL DIMENSIONS ARE IN MM	DATE	10.08.10	DATE 13.08.10	N.T.S.
TOLERANCE +- 1 UNLESS OTHERWISE STATED	DRG. NO.		SHT. NO.	
THIRD ANGLE PROJECTION DO NOT SCALE	1	NDX1002-08ga		1 of 4