# Phase 2 Final Report

Prepared for

Scottish Road Research Board

23 February 2018



City Park 368 Alexandra Parade Glasgow G31 3AU

Tel: +44 141 552 2000

## Contents

Section		Page
Executive S	ummary	1-1
Introductio	n	2-1
2.1	Background	2-1
Baseline Ur	it Costs for 2016-17	3-2
3.1	Final BUCs 2016-17	3-2
3.2	BUC Comparison: Last 4 years	3-2
3.3	Top 5 (key) Treatment Types	3-3
3.4	Summary of comparison of LA unit costs to BUCs	3-4
Review of F	AMDT Guidance Notes	4-7
4.1	Feedback on guidance notes for carriageway treatments	4-7
4.2	Summary of feedback on RAMDT guidance notes	4-7
4.3	Additional feedback from SCOTS/APSE workshops	4-7
4.4	Recommendations based on RAMDT guidance notes discussion and feedback	4-8
Appendices		
Appendix A:	Analysis by Local Authority	
Appendix B:	Questionnaire Template	
Appendix C:	Detailed Feedback from Questionnaire	
Tables		
Table 2-1: Ca	arriageway Treatment Type	2-1
	aseline Unit costs (2016-17)	
	aseline Unit Costs last 4 years (2013-2017)	
	reatment Type Spend and proportion in 2016-17 (all Local Authorities)	
	omparison of LA unit costs to BUCs for the last two years.	
Figures		
Figure 2-1: A	Annual comparison of Baseline Unit Costs from 2013 to 2017	3-3

# **Document History**

This report has been prepared in accordance with the instructions of the client, Scottish Road Research Board, for the client's sole and specific use.

Any other persons who use any information contained herein do so at their own risk.

#### This document has been issued and amended as follows:

Version	Date	Description	Created By	Verified by	Approved by	
0.0	04/01/18	Draft	MN/EN	EN	NV	
0.1	05/01/18	Draft EN	EN	EN	NV	
0.2	11/01/18	Draft	MN/EN/NV	EN	NV	
0.3	11/01/18	Draft	EN	EN	EN	
0.4	22/02/18	02/18 Final MN		EN	NV	
0.5	16/03/18 Final		EN MN		MN	

# Acronyms and Abbreviations

APSE Association for Public Service Excellence

BUC Baseline Unit Cost LA Local Authority

RAMDT Road Asset Management Data Template

SCOTS Society of Chief Officers of Transportation in Scotland

TM Traffic Management

# **Executive Summary**

This report is a follow-up to the report titled *Cost Benchmarking - Phase 1 Final Report, dated 31 July 2017,* which primarily looked at establishing annual Baseline Unit Costs (BUCs) for ten different carriageway treatments carried out by Scottish Local Authorities.

This report reviews the financial returns for carriageway maintenance for year 2016-17, as provided by Local Authorities through the SCOTS Road Asset Management Project Performance Management and Benchmarking Group. The report contains final BUCs for 2016-17. These were found to have a strong correlation to BUCs for previous years. This supports the robustness of the methodology used to establish BUCs.

It was found for 2016-17 that the most significant treatment types were the same as in previous years and that 83% of total spend was against five treatment types, meaning 17% of total spend was against the remaining five treatment types. For discussion/analysis it is recommended to make greater emphasis on the "top five" due their relative financial importance.

Treatment type expenditure and proportions (2016-2017) for all local authorities

	<u> </u>		
		Proportion of	
		total	
Significant Treatment types	Cost	expenditure	
Thin in-lay (up to 60 mm)	£23,973,556.41	20%	
Surface dressing	£24,220,854.60	20%	
Planned patching	£16,174,834.09	13%	
Moderate in-lay (>60 mm to 100 mm)	£17,096,469.38	14%	Sub-total % of total
Thin over-lay (>25 mm to 60 mm)	£19,313,349.18	16%	£100,779,063.66 83%
Other Treatment types			
Moderate over-lay (>60 mm to 100 mm)	£6,116,799.65	5%	
Structural in-lay (>100 mm)	£3,209,075.31	3%	
Reconstruction	£5,070,571.62	4%	
Thin/ micro surface (up to 25 mm)	£4,718,337.61	4%	Sub-total % of total
Structural over-lay (>100 mm)	£1,157,054.99	1%	£20,271,839.18 17%
Total	£121,050,902.84	100.00%	

Analysis was made of all treatment types by Local Authority, including comparison to BUCs and comparison within Family Group where available. This included a coding system to allow individual LAs to easily compare their costs to BUCs.

A review of the guidance for completion of the submission tool was carried out (Road Asset Management Data Template/RAMDT). This included distribution of a questionnaire to the 32 Local Authorities for which twelve replies were received. From this review, it is recommended to revise the RAMDT guidance, specifically:

- A focus group should review the guidance to agree updates that will improve clarity and consistency within the guidance.
- Traffic management should be included in all treatment types. Presently, this is not the case.
- Preparatory work included in returns for unit costs for each treatment type should relate to work
  carried out in the same financial year. Therefore, base patching costs should only be included in unit
  costs if the work is carried out at the same time as other carriageway treatments.
- The sequence of the guidance notes could be reordered to align with the order in which they appear in the carriageways Tab in the data template.

It is recommended that Local Authorities use the BUCs to compare their submitted costs for the different treatment types and this report should facilitate discussion at Family Group or wider level. This may then promote greater consistency in compilation of costs and sharing of best practice.

### Introduction

### 2.1 Background

A methodology was developed for establishing benchmark costs for the 32 Scottish Local Authorities in respect of carriageway treatments. These are termed Baseline Unit Costs (BUCs). Work regarding the development of BUCs was detailed in the report titled *Cost Benchmarking - Phase 1 Final Report,* dated 31 July 2017.

There are ten carriageway treatment types, see **Table 2-1**.

Table 2-1: Carriageway Treatment Type

Treatment Types
Surface dressing
Thin / micro surface (up to 25mm)
Thin over-lay (>25mm to 60mm)
Moderate over-lay (>60mm to 100mm)
Structural over-lay (>100mm)
Thin in-lay (up to 60mm)
Moderate in-lay (>60mm to 100mm)
Structural in-lay (>100mm)
Planned patching
Reconstruction

Further work has been carried out in Phase 2 to:

- 1. Establish Baseline Unit Costs for the most recent financial year (2016-17) and confirm correlation to previous years.
- 2. Examine Local Authority returns based on the most recent data for 2016-17.
- 3. Focus on the most financially significant "top 5" treatments.
- 4. Consider the extent/ coverage of individual treatment categories and whether this may have an influence on range of returns.
- 5. Similarly, consider whether more categories with narrower treatment bandings may be appropriate.
- 6. Review and make recommendations on guidance within the APSE document to improve the experience of the user\*.
  - \* As part of the SCOTS/APSE RAM data template guidance review, a questionnaire was sent out to all (32) local authorities to collect their feedback on their experience and perspectives when using the guidance notes for carriageway treatments within the template. The LAs were also encouraged to provide suggestions on how the guidance notes for carriageway treatments in the template can be improved to ensure consistency and accuracy in data reporting and analysis.

This report covers the work that has been undertaken as part of Phase 2 as outlined above.

### Baseline Unit Costs for 2016-17

### 3.1 Final BUCs 2016-17

Final returns for 2016-17 were received for review on 14 December 2017. 24 LAs provided returns; no data was provided for eight LAs.

Based on the median rates for unit costs from the returns submitted by the 24 LAs, the BUCs for 2016-17 are summarised in **Table 3-1**.

Table 3-1: Baseline Unit costs (2016-17)

	Baseline Unit
	Cost (BUC)
Treatment Types	2016/17
Surface dressing	£3.40
Thin / micro surface (up to 25 mm)	£9.25
Thin over-lay (>25 mm to 60 mm)	£18.28
Moderate over-lay (>60 mm to 100 mm)	£24.86
Structural over-lay (>100 mm)	£34.08
Thin in-lay (up to 60 mm)	£25.30
Moderate in-lay (>60 mm to 100 mm)	£27.30
Structural in-lay (>100 mm)	£40.14
Planned patching	£32.51
Reconstruction	£78.91

### 3.2 BUC Comparison: Last 4 years

As a check, the BUCs for the past four years were compared as summarised in **Table 3-2** and Error! Reference source not found. This shows a strong correlation between the costs annually, giving confidence in the robustness of the BUCs.

Table 3-2: Baseline Unit Costs last 4 years (2013-2017)

	Baseline Unit Cost (BUC)	Baseline Unit Cost (BUC)	Baseline Unit Cost (BUC)	Baseline Unit Cost (BUC)
Treatment Types	2013/14	2014/15	2015/16	2016/17
Surface dressing	£4.03	£4.09	£3.42	£3.40
Thin / micro surface (up to 25 mm)	£7.02	£7.70	£7.65	£9.25
Thin over-lay (>25 mm to 60 mm)	£19.64	£15.91	£17.01	£18.28
Moderate over-lay (>60 mm to 100 mm)	£25.68	£24.44	£21.43	£24.86
Structural over-lay (>100 mm)	£32.48	£38.15	£31.79	£34.08
Thin in-lay (up to 60 mm)	£26.53	£22.89	£23.78	£25.30
Moderate in-lay (>60 mm to 100 mm)	£31.25	£25.66	£28.52	£27.30
Structural in-lay (>100 mm)	£45.79	£48.72	£39.89	£40.14
Planned patching	£34.08	£33.30	£30.80	£32.51
Reconstruction	£60.55	£60.68	£90.47	£78.91

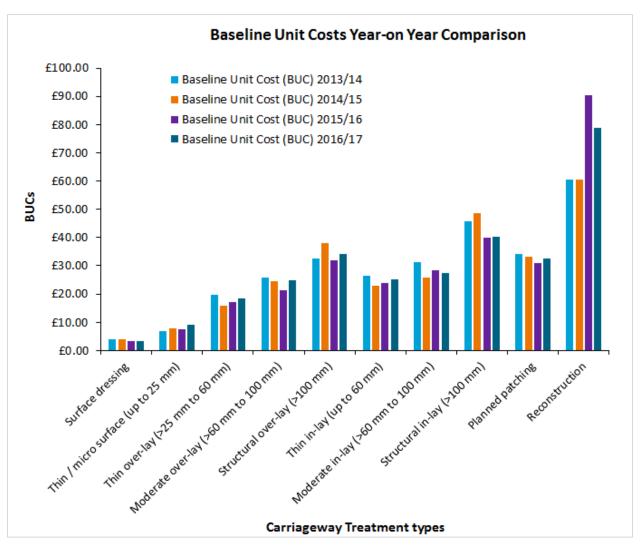


Figure 3-1: Annual comparison of Baseline Unit Costs from 2013 to 2017.

From **Table 3-2** and Error! Reference source not found., it can be deduced that there is no significant difference overall between the median unit costs for the carriageway treatment types based on annual performance. The notable exception is "Reconstruction". However, this treatment type includes the most potentially broad scope of work - which may make BUCs more variable year-on-year. In addition, it is not one of the most financially significant treatment types – as discussed in 2.3, below – meaning that it is more susceptible to be influenced by a smaller number of returns, or smaller quantity/financial value carried out within the treatment type by some LAs.

### 3.3 Top 5 (key) Treatment Types

Of the ten carriageway treatments, it was found that approximately 83% of the overall spend was made against five treatment types, designated the "Key Treatment Types"; meaning the remaining 5 treatment types accounted for only 17% of the spend.

Thin in-lay and surface dressing represent two-fifths of the total spend.

The top 5 are the same as 2015-16.

Table 3-3: Treatment Type Spend and proportion in 2016-17 (all Local Authorities)

#### Treatment type expenditure and proportions (2016-2017) for all local authorities

		Proportion of	
		total	
Significant Treatment types	Cost	expenditure	
Thin in-lay (up to 60 mm)	£23,973,556.41	20%	
Surface dressing	£24,220,854.60	20%	
Planned patching	£16,174,834.09	13%	
Moderate in-lay (>60 mm to 100 mm)	£17,096,469.38	14%	Sub-total % of total
Thin over-lay (>25 mm to 60 mm)	£19,313,349.18	16%	£100,779,063.66 83%
Other Treatment types			
Moderate over-lay (>60 mm to 100 mm)	£6,116,799.65	5%	
Structural in-lay (>100 mm)	£3,209,075.31	3%	
Reconstruction	£5,070,571.62	4%	
Thin/ micro surface (up to 25 mm)	£4,718,337.61	4%	Sub-total % of total
Structural over-lay (>100 mm)	£1,157,054.99	1%	£20,271,839.18 17%
Total	£121,050,902.84	100.00%	

### 3.4 Summary of comparison of LA unit costs to BUCs

**Table 3-3** compares each Local Authority's Unit cost variation percentage relative to Baseline Unit Costs (BUCs), for the past two years for each key treatment type. This includes columns showing the % +/- to the BUC for the key treatments carried out in 2016-2017 and 2015-2016. A red-amber-green coding system was adapted to indicate variation from BUC where:

- Red indicates LA unit costs are > +/-99% of the BUC for a given treatment type.
- Amber indicates LA unit costs are > +/-30 % and <+/- 99% of the BUC for a given treatment type.</li>
- Green indicates LA unit costs are < +/-30% of the BUC for a given treatment type.</li>

The coding system will allow individual LAs to easily compare their costs to BUCs.

Table 3-4: Comparison of LA unit costs to BUCs for the last two years.

#### **Key Treatment types - Performance summary**

?	No submission		If unit costs are >99% or < -99% of the BUC
N/A	Not applicable		If unit costs are > 30% or < -30% of the BUC
			If unit costs are <+/- 30%

8000 Aberdeenshire Council 8001 Angus Council 8014 East Dunbartonshire Council 8015 City of Edinburgh Council 8016 Glasgow City Council 8027 Midlothian Council 8036 Renfrewshire Council 8037 Shetland Islands Council 8040 Stirling Council 8042 South Ayrshire Council 8055 Dumfries & Galloway Council 8057 West Dunbartonshire Council 8059 North Ayrshire Council 8060 Inverclyde Council 8063 Moray Council 8064 East Lothian Council 8071 Falkirk Council 8072 Argyll & Bute Council 8073 Aberdeen City Council 8081 Orkney Islands Council 8082 East Ayrshire Council 8086 Highland Council 8087 Clackmannanshire Council 8101 Western Isles Council 8109 West Lothian Council 8120 South Lanarkshire Council 8121 North Lanarkshire Council 8134 Fife Council 8137 East Renfrewshire Council 8145 Scottish Borders Council 8158 Perth & Kinross Council 8159 Dundee City Council

		Compariso	n (% +/- of	BUC) 2016	-2017		Compariso	n (% +/- of		-2016
	Thin in-lay (up to 60 mm)	Surface dressing	Planned patching	Moderate in-lay (>60 mm to 100 mm	Thin over-lay (>25 mm to 60 mm)	Thin in-lay (up to 60 mm)	Surface dressing	Planned patching	Moderate in-lay (>60 mm to 100 mm	Thin over-lay (>25 mm to 60 mm)
CITI		CSDEC	CPPEC	CIMEC	COTEC	CITEC	CSDEC	CPPEC	CIMEC	COTEC
	2%	115%	85%	-9%		13%	116%	44%	1%	27%
N/A		3%	-	N/A	N/A	17%	-2%	-23%	15%	20%
N/A		N/A	-17%	N/A	N/A	N/A	N/A	24%	N/A	N/A
	55%	189%	37%	212%	N/A	45%	N/A	25%	126%	N/A
	-1%	75%	5%	12%	-31%	-5%	87%	8%	N/A	-32%
	0%	N/A	N/A	N/A	45%	59%	N/A	N/A	N/A	N/A
	2%	N/A	-24%	-14%	N/A	-30%	16%	-47%	-7%	N/A
	4%	-27%	N/A	N/A	6%	76%	-16%	N/A	N/A	N/A
	1%	50%	N/A	-27%	-14%	17%	97%	N/A	35%	0%
	-14%	-3%	-34%	N/A	-21%	-5%	-25%	-19%	N/A	-11%
N/A	1	-17%	4%	N/A	12%	N/A	-14%	4%	N/A	16%
	-16%	N/A	29%	0%	2%	-6%	N/A	-15%	7%	-41%
	-2%	72%	0%	N/A	-10%	5%	85%	-3%	-38%	-14%
N/A	1	-14%	-25%	-6%	11%	-49%	N/A	0%	-10%	-73%
	47%	-23%	N/A	-46%	40%	37%	-11%	66%	-59%	-73%
	-2%	-30%	-34%	N/A	N/A	36%	-13%	0%	0%	N/A
	-5%	97%	70%	-3%	-20%	-9%	21%	-9%	-12%	92%
	26%	20%	-31%	N/A	-13%	?	?	?	?	?
N/A	\	N/A	N/A	N/A	35%	23%	N/A	N/A	N/A	N/A
	56%	-23%	N/A	N/A	32%	N/A	-28%	N/A	N/A	126%
	13%	-14%	-23%	N/A	-36%	-19%	-40%	-22%	N/A	-7%
?		?	?	?	?	?	?	?	?	?
	2%	-7%	15%	7%	-29%	-1%	26%	4%	-13%	N/A
	-36%	-21%	-22%		3%	-16%	-4%	33%	N/A	6%
	-12%	116%	4%	N/A	130%	-7%	N/A	95%	73%	24%
	4%	3%	48%	13%	9%	47%	16%	22%	N/A	44%
	-35%	-25%	19%	-16%	-26%	-29%	-21%	15%	-26%	-28%
	-16%	91%	-4%	2%	-2%	-5%	12%	-54%	0%	20%
	-13%		22%	26%	-42%		N/A	-1%	42%	-30%
	37%	128%	-5%	26%	13%	21%	131%	-11%	3%	23%
	-1%	-31%	-11%	-30%	-3%	0%	-41%	13%	-41%	-5%
		N/A	-21%		-39%	-2%	2%		N/A	N/A

Analysis for each Local Authority based on the 2016-17 final submission is included in Appendix A in order of Family Group. It provides a brief report for each Local Authority which includes:

- A table comparing individual Local Authority Unit costs to Baseline Unit Costs (BUCs). This includes a
  column showing the % +/- to the BUC for each treatment carried out by the LA, and a column
  showing the category of each treatment type carried out.
- A graph showing how each treatment type carried out is compared to the BUC.
- Relative placing at Family Group level for each treatment type recorded. For example, if the placing is recorded as 1/7 this would mean the Unit Cost for the Local Authority is the lowest of seven

returns within the Family Group for that treatment type; if the placing is recorded as 7/7 this would mean that the Unit Cost for the LA is the highest of seven returns within the Family Group. A minimum of three returns for a treatment type is set for a placing to be entered.

### Review of RAMDT Guidance Notes

### 4.1 Feedback on guidance notes for carriageway treatments

A questionnaire (see Appendix B) was sent out to the 32 local authorities on 27 October 2017 to obtain feedback on each individual authority's experience with using the guidance notes for carriageway treatments contained in the SCOTS / APSE RAM data template. The purpose of this exercise was to gain an insight into the different perspectives/ approaches used to apply the guidance notes provided when recording unit costs for carriageway treatments.

Twelve LAs provided feedback by 22 November 2017; no further completed questionnaires have been received from the remaining 20 LAs to date.

### 4.2 Summary of feedback on RAMDT guidance notes

The key points raised by the respondents were:

- The guidance notes contained within the SCOTS/ APSE RAM data tool for carriageway treatment types are not clear and consistent.
- Traffic management (TM) is not consistently included in all treatment types. Presently, lane closures on dual carriageways are included in unit costs for all treatments except thin/ micro-surfacing.
- Preparatory work like base patching costs are included within contract/ direct costs, despite the
  guidance noting that preparatory work carried out in an earlier financial year should be carried
  forward to the year in which the final repair is carried out.
- The sequence of the guidance notes is inconsistent with the order in which they appear in the carriageways Tab in the data template.
- The classification/extents of the thicknesses for the treatments categories in the current SCOTS/ APSE RAM data template need to be reviewed.

Regarding the last point - "classification/extents of the thicknesses" - changing classifications may have some drawbacks. The current classifications are well-established and are also used for other purposes (e.g. Backlog Model). Changing the classifications would make it more difficult to compare future returns with historical data. Also, having an increased number of classifications would disaggregate returns - meaning that smaller values would be assigned to some categories perhaps making meaningful comparison less valid. It would be appropriate to discuss this further with stakeholders in consideration of adopting any changes.

Detailed feedback of the questionnaire is included in Appendix C.

### 4.3 Additional feedback from SCOTS/APSE workshops

In February 2018 (5<sup>th</sup>, 7<sup>th</sup>, and 8<sup>th</sup>) RAMP workshops were held in Glasgow, Stirling and Inverness. Jacobs (formerly CH2M) presented on Cost Benchmarking and baseline unit costs for carriageway treatments. After the presentations, discussions were held about how LAs generate their unit costs and about their experience when using the guidance notes for carriageway SCOTS RAM data template. Below is a summary of the issues raised:

- Scope of work in each treatment category carried out is not always comparable i.e.
  - Reconstruction and insitu recycling fall under the same sub group yet there is more work involved in insitu recycling.

- Small complex schemes like carrying out treatments at junctions would have differing cost implications when compared to other site categories.
- If good quality preparatory work is carried out, it saves costs in the future.
- Reporting of unit costs varies from authority to authority therefore breakdown of costs within a
  family group differ significantly e.g. for Highland Council unit costs are not broken down to show
  what makes up the unit cost.
- The Phase 1 and Phase 2 reports could be uploaded on RAM Hub/ SharePoint for information.
- There were concerns that overall comparisons of LA unit costs to BUCs can be viewed as a witch hunt as BUCs can be considered as 'target costs' yet these are not always achievable due to the differing scope of work in each treatment type category and within each family group.
- Some LAs were interested in accessing the tool for BUC comparison to individual unit costs.

For LA comparison to BUCs, previous year's BUCs can be used because this report has found that using median unit costs as BUCs for carriageway treatments is a robust method which allows for historical comparison as BUCs for the last four years did not vary significantly except for Reconstruction. Values for reconstruction can be skewed by large complex schemes and the number of returns for this treatment type is generally low to allow for a realistic comparison between LAs.

# 4.4 Recommendations based on RAMDT guidance notes discussion and feedback

The following recommendations can be adopted to address the key points raised:

- A focus group should review the guidance to agree updates that will improve clarity and consistency within the guidance.
- Traffic management should be included in all treatment types.
- Preparatory work included in returns for unit costs for each treatment type should relate to work
  carried out in the same financial year. Therefore, base patching costs should only be included in unit
  costs if the work is carried out at the same time as other carriageway treatments.
- The sequence of the guidance notes could be reordered to align with the order in which they appear in the carriageways Tab in the data template.

Appendix A Analysis by Local Authority

# Appendix A: Analysis by Local Authority

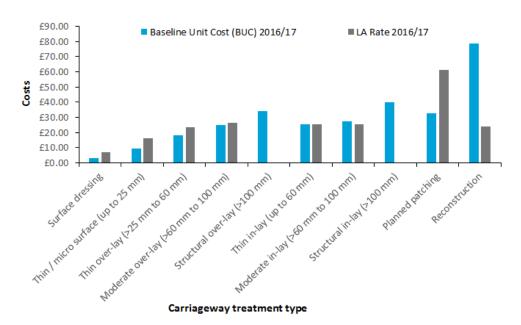
#### Family Group: Rural (1/8)

Local Authority PIN 8000	Local Authority PIN	8000
--------------------------	---------------------	------

Aberdeensine Council Teal 2010/17	Aberdeenshire Council	Year	2016/17
-----------------------------------	-----------------------	------	---------

	Baseline Unit Cost (BUC)	LA Rate	
Carriageway Treatment Types	2016/17	2016/17	% +/- of BUC
Surface dressing	£3.40	£7.30	115%
Thin / micro surface (up to 25 mm)	£9.25	£16.40	77%
Thin over-lay (>25 mm to 60 mm)	£18.28	£23.71	30%
Moderate over-lay (>60 mm to 100 mm)	£24.86	£26.31	6%
Structural over-lay (>100 mm)	£34.08		N/A
Thin in-lay (up to 60 mm)	£25.30	£25.56	1%
Moderate in-lay (>60 mm to 100 mm)	£27.30	£25.24	-8%
Structural in-lay (>100 mm)	£40.14		N/A
Planned patching	£32.51	£61.36	89%
Reconstruction	£78.91	£23.92	-70%

#### Aberdeenshire Council



r anning group companies.		
Significant Treatment Types	No. of returns	Relative Placing (1= lowest rate within the group)
Thin in-lay (up to 60 mm)	5	2/5
Surface dressing	7	6/7
Planned patching	5	5/5
Moderate in-lay (>60 mm to 100 mm)	4	1/4
Thin over-lay (>25 mm to 60 mm)	6	5/6

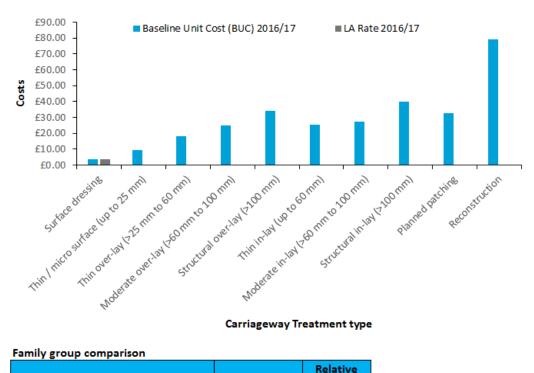
#### Family Group: Rural (2/8)

Local Authority PIN	8001
---------------------	------

Angus Council Year 2016/17
----------------------------

Carriageway Treatment Types	Baseline Unit Cost (BUC) 2016/17	LA Rate 2016/17	% +/- of BUC
Surface dressing	£3.40	£3.52	3%
Thin / micro surface (up to 25 mm)	£9.25		N/A
Thin over-lay (>25 mm to 60 mm)	£18.28		N/A
Moderate over-lay (>60 mm to 100 mm)	£24.86		N/A
Structural over-lay (>100 mm)	£34.08		N/A
Thin in-lay (up to 60 mm)	£25.30		N/A
Moderate in-lay (>60 mm to 100 mm)	£27.30		N/A
Structural in-lay (>100 mm)	£40.14		N/A
Planned patching	£32.51		N/A
Reconstruction	£78.91		N/A

#### **Angus Council**



		Relative Placing (1= lowest rate within the
Significant Treatment Types	No. of returns	group)
Thin in-lay (up to 60 mm)	5	N/A
Surface dressing	7	1/7
Planned patching	5	N/A
Moderate in-lay (>60 mm to 100 mm)	4	N/A
Thin over-lay (>25 mm to 60 mm)	6	N/A

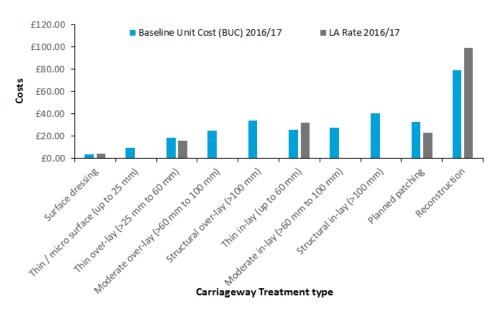
#### Family Group: Rural (3/8)

Local Authority PIN	8072

Argyll and Bute Council	Year	2016/17

Carriageway Treatment Types	Baseline Unit Cost (BUC) 2016/17	LA Rate 2016/17	% +/- of BUC
Surface dressing	£3.40	£4.07	20%
Thin / micro surface (up to 25 mm)	£9.25		N/A
Thin over-lay (>25 mm to 60 mm)	£18.28	£15.91	-13%
Moderate over-lay (>60 mm to 100 mm)	£24.86		N/A
Structural over-lay (>100 mm)	£34.08		N/A
Thin in-lay (up to 60 mm)	£25.30	£31.63	25%
Moderate in-lay (>60 mm to 100 mm)	£27.30		N/A
Structural in-lay (>100 mm)	£40.14		N/A
Planned patching	£32.51	£22.92	-29%
Reconstruction	£78.91	£99.16	26%

#### **Argyll and Bute Council**



		Relative Placing (1= lowest rate within the
Significant Treatment Types	No. of returns	group)
Thin in-lay (up to 60 mm)	5	3/5
Surface dressing	7	3/7
Planned patching	5	4/5
Moderate in-lay (>60 mm to 100 mm)	4	N/A
Thin over-lay (>25 mm to 60 mm)	6	3/6

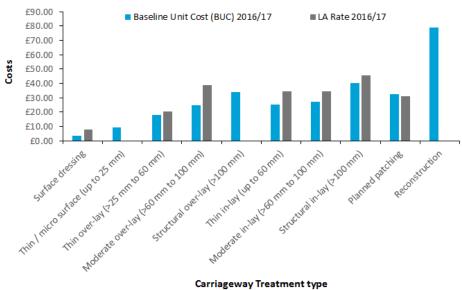
#### Family Group: Rural (4/8)

Local Authority PIN	8145
---------------------	------

Scottish Borders Council	Year	2016/17

Carriageway Treatment Types	Baseline Unit Cost (BUC) 2016/17	LA Rate 2016/17	% +/- of BUC
Surface dressing	£3.40	£7.75	128%
Thin / micro surface (up to 25 mm)	£9.25		N/A
Thin over-lay (>25 mm to 60 mm)	£18.28	£20.66	13%
Moderate over-lay (>60 mm to 100 mm)	£24.86	£38.67	56%
Structural over-lay (>100 mm)	£34.08		N/A
Thin in-lay (up to 60 mm)	£25.30	£34.43	36%
Moderate in-lay (>60 mm to 100 mm)	£27.30	£34.51	26%
Structural in-lay (>100 mm)	£40.14	£45.48	13%
Planned patching	£32.51	£31.35	-4%
Reconstruction	£78.91		N/A

#### **Scottish Borders Council**



**Carriageway Treatment type** 

Family group comparison

		Relative Placing (1= lowest rate within the
Significant Treatment Types	No. of returns	group)
Thin in-lay (up to 60 mm)	5	4/5
Surface dressing	7	7/7
Planned patching	5	2/5
Moderate in-lay (>60 mm to 100 mm)	4	2/4
Thin over-lay (>25 mm to 60 mm)	6	3/6

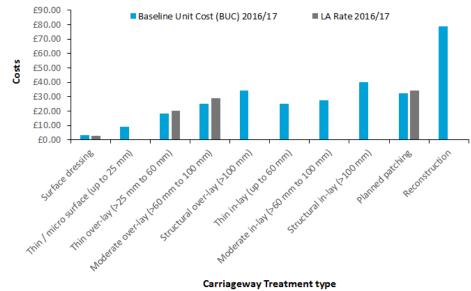
#### Family Group: Rural (5/8)

Local Authority PIN	8055
---------------------	------

Dumfries & Galloway Year 2016/17
----------------------------------

Carriageway Treatment Types	Baseline Unit Cost (BUC) 2016/17	LA Rate 2016/17	% +/- of BUC
Surface dressing	£3.40	£2.82	-17%
Thin / micro surface (up to 25 mm)	£9.25		N/A
Thin over-lay (>25 mm to 60 mm)	£18.28	£20.40	12%
Moderate over-lay (>60 mm to 100 mm)	£24.86	£28.86	16%
Structural over-lay (>100 mm)	£34.08		N/A
Thin in-lay (up to 60 mm)	£25.30		N/A
Moderate in-lay (>60 mm to 100 mm)	£27.30		N/A
Structural in-lay (>100 mm)	£40.14		N/A
Planned patching	£32.51	£34.50	6%
Reconstruction	£78.91		N/A

#### **Dumfries & Galloway**



**Carriageway Treatment type** 

Family	group	compari	son
--------	-------	---------	-----

		Relative Placing (1= lowest rate within the
Significant Treatment Types	No. of returns	group)
Thin in-lay (up to 60 mm)	5	N/A
Surface dressing	7	2/7
Planned patching	5	1/5
Moderate in-lay (>60 mm to 100 mm)	4	N/A
Thin over-lay (>25 mm to 60 mm)	6	2/6

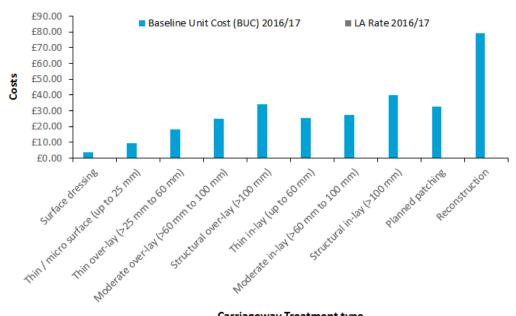
#### Family Group: Rural (6/8)

Local Authority PIN	8086
---------------------	------

The Highland Council	Year	2016/17

Carriageway Treatment Types	Baseline Unit Cost (BUC) 2016/17	LA Rate 2016/17	% +/- of BUC
Surface dressing	£3.40		N/A
Thin / micro surface (up to 25 mm)	£9.25		N/A
Thin over-lay (>25 mm to 60 mm)	£18.28		N/A
Moderate over-lay (>60 mm to 100 mm)	£24.86		N/A
Structural over-lay (>100 mm)	£34.08		N/A
Thin in-lay (up to 60 mm)	£25.30		N/A
Moderate in-lay (>60 mm to 100 mm)	£27.30		N/A
Structural in-lay (>100 mm)	£40.14		N/A
Planned patching	£32.51		N/A
Reconstruction	£78.91		N/A

#### The Highland Council



#### Carriageway Treatment type

		Relative Placing (1= lowest rate within the
Significant Treatment Types	No. of returns	group)
Thin in-lay (up to 60 mm)	5	N/A
Surface dressing	7	N/A
Planned patching	5	N/A
Moderate in-lay (>60 mm to 100 mm)	4	N/A
Thin over-lay (>25 mm to 60 mm)	6	N/A

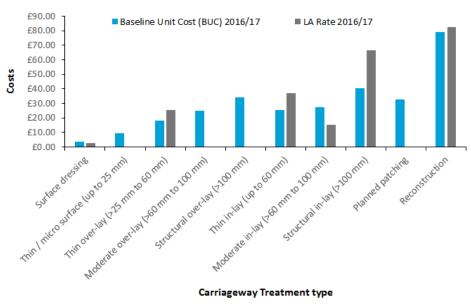
#### Family Group: Rural (7/8)

Local Authority PIN	8063

Moray Council	Year	2016/17

Carriageway Treatment Types	Baseline Unit Cost (BUC) 2016/17	LA Rate 2016/17	% +/- of BUC
Surface dressing	£3.40	£2.63	-23%
Thin / micro surface (up to 25 mm)	£9.25		N/A
Thin over-lay (>25 mm to 60 mm)	£18.28	£25.59	40%
Moderate over-lay (>60 mm to 100 mm)	£24.86		N/A
Structural over-lay (>100 mm)	£34.08		N/A
Thin in-lay (up to 60 mm)	£25.30	£36.92	46%
Moderate in-lay (>60 mm to 100 mm)	£27.30	£15.05	-45%
Structural in-lay (>100 mm)	£40.14	£66.42	65%
Planned patching	£32.51		N/A
Reconstruction	£78.91	£82.35	4%

#### **Moray Council**



Carriageway Treatment type

Family group comparison

		Relative Placing (1= lowest rate within the
Significant Treatment Types	No. of returns	group)
Thin in-lay (up to 60 mm)	5	5/5
Surface dressing	7	4/7
Planned patching	5	N/A
Moderate in-lay (>60 mm to 100 mm)	4	4/4
Thin over-lay (>25 mm to 60 mm)	6	6/6

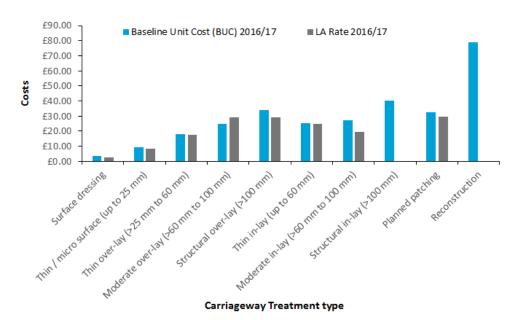
#### Family Group: Rural (8/8)

2002.7.2	Local Authority PIN	8158
----------	---------------------	------

Perth and Kinross Council	Year	2016/17
---------------------------	------	---------

	Baseline Unit Cost (BUC)	LA Rate	
Carriageway Treatment Types	2016/17	2016/17	% +/- of BUC
Surface dressing	£3.40	£2.36	-31%
Thin / micro surface (up to 25 mm)	£9.25	£8.19	-11%
Thin over-lay (>25 mm to 60 mm)	£18.28	£17.70	-3%
Moderate over-lay (>60 mm to 100 mm)	£24.86	£29.37	18%
Structural over-lay (>100 mm)	£34.08	£29.26	-14%
Thin in-lay (up to 60 mm)	£25.30	£24.95	-1%
Moderate in-lay (>60 mm to 100 mm)	£27.30	£19.35	-29%
Structural in-lay (>100 mm)	£40.14		N/A
Planned patching	£32.51	£29.50	-9%
Reconstruction	£78.91		N/A

#### **Perth and Kinross Council**



		Relative Placing (1= lowest rate within the
Significant Treatment Types	No. of returns	group)
Thin in-lay (up to 60 mm)	5	1/5
Surface dressing	7	5/7
Planned patching	5	3/5
Moderate in-lay (>60 mm to 100 mm)	4	3/4
Thin over-lay (>25 mm to 60 mm)	6	1/6

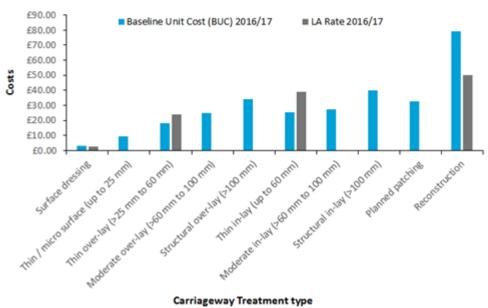
#### Family Group: Island (1/3)

Local Authority PIN	8081
---------------------	------

Orkney Islands Council	Year	2016/17

Carriageway Treatment Types	Baseline Unit Cost (BUC) 2016/17	LA Rate 2016/17	% +/- of BUC
Surface dressing	£3.40	£2.62	-23%
Thin / micro surface (up to 25 mm)	£9.25		N/A
Thin over-lay (>25 mm to 60 mm)	£18.28	£24.12	32%
Moderate over-lay (>60 mm to 100 mm)	£24.86		N/A
Structural over-lay (>100 mm)	£34.08		N/A
Thin in-lay (up to 60 mm)	£25.30	£39.18	55%
Moderate in-lay (>60 mm to 100 mm)	£27.30		N/A
Structural in-lay (>100 mm)	£40.14		N/A
Planned patching	£32.51		N/A
Reconstruction	£78.91	£50.00	-37%

#### Orkney Islands Council



**Carriageway Treatment type** 

Family group comparison

		Relative Placing (1= lowest rate within the
Significant Treatment Types	No. of returns	group)
Thin in-lay (up to 60 mm)	3	3/3
Surface dressing	3	2/3
Planned patching	1	N/A
Moderate in-lay (>60 mm to 100 mm)	0	N/A
Thin over-lay (>25 mm to 60 mm)	3	3/3

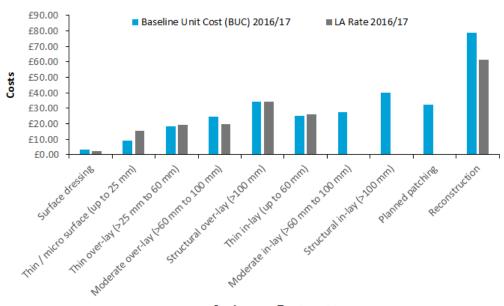
#### Family Group: Island (2/3)

Local Authority PIN	8037
---------------------	------

Shetland Islands Council	Year	2016/17

	Baseline Unit Cost (BUC)	LA Rate	
Carriageway Treatment Types	2016/17	2016/17	% +/- of BUC
Surface dressing	£3.40	£2.47	-27%
Thin / micro surface (up to 25 mm)	£9.25	£15.26	65%
Thin over-lay (>25 mm to 60 mm)	£18.28	£19.32	6%
Moderate over-lay (>60 mm to 100 mm)	£24.86	£19.81	-20%
Structural over-lay (>100 mm)	£34.08	£34.08	0%
Thin in-lay (up to 60 mm)	£25.30	£26.13	3%
Moderate in-lay (>60 mm to 100 mm)	£27.30		N/A
Structural in-lay (>100 mm)	£40.14		N/A
Planned patching	£32.51		N/A
Reconstruction	£78.91	£61.43	-22%

#### **Shetland Islands Council**



**Carriageway Treatment type** 

Family group comparison

Significant Treatment Types	No. of returns	Relative Placing (1= lowest rate within the group)
Thin in-lay (up to 60 mm)	3	1/3
Surface dressing	3	3/3
Planned patching	1	N/A
Moderate in-lay (>60 mm to 100 mm)	0	N/A
Thin over-lay (>25 mm to 60 mm)	3	2/3

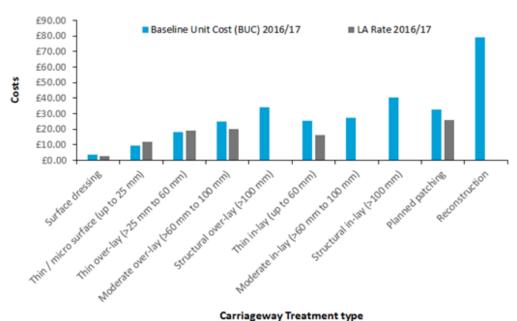
#### Family Group: Island (3/3)

Local Authority PIN	8101
---------------------	------

Comhairle nan Eilean Siar	Year	2016/17
Communic man Encam Star	i cui	2010/17

Carriageway Treatment Types	Baseline Unit Cost (BUC) 2016/17	LA Rate 2016/17	% +/- of BUC
Surface dressing	£3.40	£2.68	-21%
Thin / micro surface (up to 25 mm)	£9.25	£11.61	25%
Thin over-lay (>25 mm to 60 mm)	£18.28	£18.84	3%
Moderate over-lay (>60 mm to 100 mm)	£24.86	£20.12	-19%
Structural over-lay (>100 mm)	£34.08		N/A
Thin in-lay (up to 60 mm)	£25.30	£16.20	-36%
Moderate in-lay (>60 mm to 100 mm)	£27.30		N/A
Structural in-lay (>100 mm)	£40.14		N/A
Planned patching	£32.51	£25.77	-21%
Reconstruction	£78.91		N/A

#### Comhairle nan Eilean Siar



**Carriageway Treatment type** 

Family group comparison

Significant Treatment Types	No. of returns	Relative Placing (1= lowest rate within the group)
Thin in-lay (up to 60 mm)	3	2/3
Surface dressing	3	1/3
Planned patching	1	N/A
Moderate in-lay (>60 mm to 100 mm)	0	N/A
Thin over-lay (>25 mm to 60 mm)	3	1/3

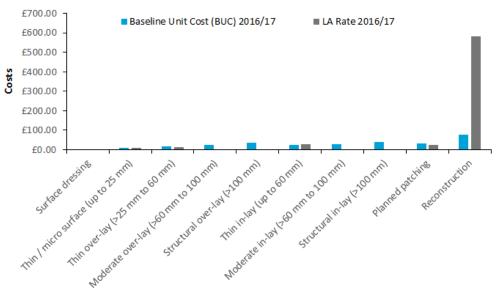
#### Family Group: Semi Urban (1/9)

Local Authority PIN	8082
---------------------	------

East Ayrshire Council	Year	2016/17

Carriageway Treatment Types	Baseline Unit Cost (BUC) 2016/17	LA Rate 2016/17	% +/- of BUC
Surface dressing	£3.40	£2.91	-14%
Thin / micro surface (up to 25 mm)	£9.25	£8.11	-12%
Thin over-lay (>25 mm to 60 mm)	£18.28	£11.71	-36%
Moderate over-lay (>60 mm to 100 mm)	£24.86		N/A
Structural over-lay (>100 mm)	£34.08		N/A
Thin in-lay (up to 60 mm)	£25.30	£28.37	12%
Moderate in-lay (>60 mm to 100 mm)	£27.30		N/A
Structural in-lay (>100 mm)	£40.14		N/A
Planned patching	£32.51	£25.34	-22%
Reconstruction	£78.91	£580.84	636%

#### **East Ayrshire Council**



Carriageway Treatment type

Family group comparisor

running group companion		
Significant Treatment Types	No. of returns	Relative Placing (1= lowest rate within the group)
Thin in-lay (up to 60 mm)	9	6/9
Surface dressing	8	3/8
Planned patching	7	4/7
Moderate in-lay (>60 mm to 100 mm)	3	N/A
Thin over-lay (>25 mm to 60 mm)	8	6/8

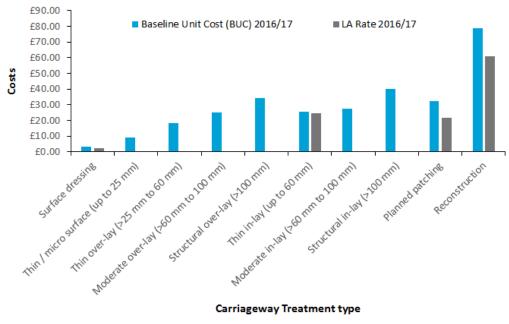
#### Family Group: Semi Urban (2/9)

Local Authority PIN	8064
---------------------	------

East Lothian Council	Year	2016/17

Carriageway Treatment Types	Baseline Unit Cost (BUC) 2016/17	LA Rate 2016/17	% +/- of BUC
Surface dressing	£3.40	£2.38	-30%
Thin / micro surface (up to 25 mm)	£9.25		N/A
Thin over-lay (>25 mm to 60 mm)	£18.28		N/A
Moderate over-lay (>60 mm to 100 mm)	£24.86		N/A
Structural over-lay (>100 mm)	£34.08		N/A
Thin in-lay (up to 60 mm)	£25.30	£24.60	-3%
Moderate in-lay (>60 mm to 100 mm)	£27.30		N/A
Structural in-lay (>100 mm)	£40.14		N/A
Planned patching	£32.51	£21.69	-33%
Reconstruction	£78.91	£60.68	-23%

#### **East Lothian Council**



**Carriageway Treatment type** 

		Relative Placing (1= lowest rate within the
Significant Treatment Types	No. of returns	group)
Thin in-lay (up to 60 mm)	9	3/9
Surface dressing	8	4/8
Planned patching	7	5/7
Moderate in-lay (>60 mm to 100 mm)	3	N/A
Thin over-lay (>25 mm to 60 mm)	8	N/A

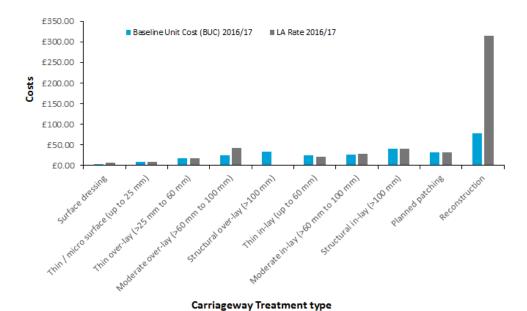
#### Family Group: Semi Urban (3/9)

Local Authority PIN	3134
---------------------	------

Fife Council	Year	2016/17

Carriageway Treatment Types	Baseline Unit Cost (BUC) 2016/17	LA Rate 2016/17	% +/- of BUC
Surface dressing	£3.40	£6.51	91%
Thin / micro surface (up to 25 mm)	£9.25	£8.10	-12%
Thin over-lay (>25 mm to 60 mm)	£18.28	£17.97	-2%
Moderate over-lay (>60 mm to 100 mm)	£24.86	£42.34	70%
Structural over-lay (>100 mm)	£34.08		N/A
Thin in-lay (up to 60 mm)	£25.30	£21.23	-16%
Moderate in-lay (>60 mm to 100 mm)	£27.30	£28.14	3%
Structural in-lay (>100 mm)	£40.14	£40.14	0%
Planned patching	£32.51	£31.92	-2%
Reconstruction	£78.91	£314.41	298%

#### Fife Council



Family group comparison

Significant Treatment Types	No. of returns	Relative Placing (1= lowest rate within the group)
·	9	9/9
Thin in-lay (up to 60 mm)	9	9/9
Surface dressing	8	7/8
Planned patching	7	2/7
Moderate in-lay (>60 mm to 100 mm)	3	1/3
Thin over-lay (>25 mm to 60 mm)	8	1/8

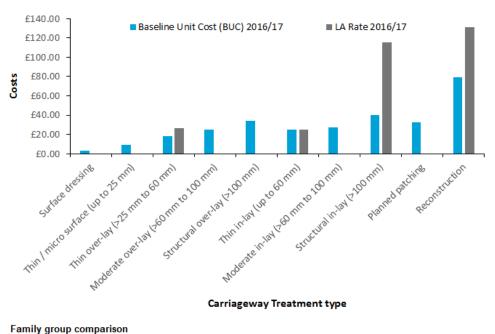
#### Family Group: Semi Urban (4/9)

Local Authority PIN	8027
---------------------	------

Midlothian Council	Year	2016/17
Tribulo tribulo co union		

Carriageway Treatment Types	Baseline Unit Cost (BUC) 2016/17	LA Rate 2016/17	% +/- of BUC
Surface dressing	£3.40		N/A
Thin / micro surface (up to 25 mm)	£9.25		N/A
Thin over-lay (>25 mm to 60 mm)	£18.28	£26.48	45%
Moderate over-lay (>60 mm to 100 mm)	£24.86		N/A
Structural over-lay (>100 mm)	£34.08		N/A
Thin in-lay (up to 60 mm)	£25.30	£25.15	-1%
Moderate in-lay (>60 mm to 100 mm)	£27.30		N/A
Structural in-lay (>100 mm)	£40.14	£115.55	188%
Planned patching	£32.51		N/A
Reconstruction	£78.91	£131.04	66%

#### Midlothian Council



Family group comparison

		Relative Placing (1= lowest rate within the
Significant Treatment Types	No. of returns	group)
Thin in-lay (up to 60 mm)	9	1/9
Surface dressing	8	N/A
Planned patching	7	N/A
Moderate in-lay (>60 mm to 100 mm)	3	N/A
Thin over-lay (>25 mm to 60 mm)	8	7/8

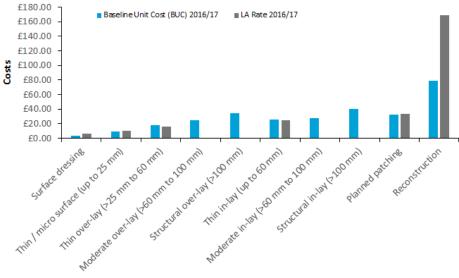
#### Family Group: Semi Urban (5/9)

Local Authority PIN	8059

North Ayrshire Council Year 20	16/17
--------------------------------	-------

	Baseline Unit Cost (BUC)	LA Rate	% +/- of
Carriageway Treatment Types	2016/17	2016/17	BUC
Surface dressing	£3.40	£5.87	72%
Thin / micro surface (up to 25 mm)	£9.25	£9.88	7%
Thin over-lay (>25 mm to 60 mm)	£18.28	£16.37	-10%
Moderate over-lay (>60 mm to 100 mm)	£24.86		N/A
Structural over-lay (>100 mm)	£34.08		N/A
Thin in-lay (up to 60 mm)	£25.30	£24.68	-2%
Moderate in-lay (>60 mm to 100 mm)	£27.30		N/A
Structural in-lay (>100 mm)	£40.14		N/A
Planned patching	£32.51	£33.10	2%
Reconstruction	£78.91	£169.30	115%

#### North Ayrshire Council



**Carriageway Treatment type** 

raming group companion		Relative Placing (1= lowest rate within the
Significant Treatment Types	No. of returns	group)
Thin in-lay (up to 60 mm)	9	8/9
Surface dressing	8	6/8
Planned patching	7	1/7
Moderate in-lay (>60 mm to 100 mm)	3	N/A
Thin over-lay (>25 mm to 60 mm)	8	3/8

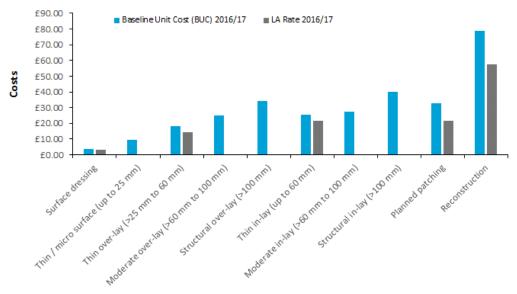
#### Family Group: Semi Urban (6/9)

Local Authority PIN	8042
---------------------	------

South Ayrshire Council	Year	2016/17

Carriageway Treatment Types	Baseline Unit Cost (BUC) 2016/17	LA Rate 2016/17	% +/- of BUC
Surface dressing	£3.40	£3.30	-3%
Thin / micro surface (up to 25 mm)	£9.25		N/A
Thin over-lay (>25 mm to 60 mm)	£18.28	£14.42	-21%
Moderate over-lay (>60 mm to 100 mm)	£24.86		N/A
Structural over-lay (>100 mm)	£34.08		N/A
Thin in-lay (up to 60 mm)	£25.30	£21.65	-14%
Moderate in-lay (>60 mm to 100 mm)	£27.30		N/A
Structural in-lay (>100 mm)	£40.14		N/A
Planned patching	£32.51	£21.76	-33%
Reconstruction	£78.91	£57.37	-27%

#### **South Ayrshire Council**



Carriageway Treatment type

		Relative Placing (1= lowest rate within the
Significant Treatment Types	No. of returns	group)
Thin in-lay (up to 60 mm)	9	7/9
Surface dressing	8	1/8
Planned patching	7	5/7
Moderate in-lay (>60 mm to 100 mm)	3	N/A
Thin over-lay (>25 mm to 60 mm)	8	5/8

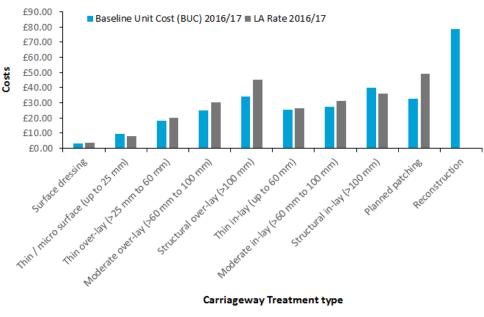
#### Family Group: Semi Urban (7/9)

Local Authority PIN	8120
---------------------	------

South Lanarkshire Council Year 2016/17
----------------------------------------

	Baseline Unit Cost (BUC)	LA Rate	
Carriageway Treatment Types	2016/17		% +/- of BUC
Surface dressing	£3.40	£3.50	3%
Thin / micro surface (up to 25 mm)	£9.25	£8.01	-13%
Thin over-lay (>25 mm to 60 mm)	£18.28	£19.93	9%
Moderate over-lay (>60 mm to 100 mm)	£24.86	£30.34	22%
Structural over-lay (>100 mm)	£34.08	£45.49	33%
Thin in-lay (up to 60 mm)	£25.30	£26.26	4%
Moderate in-lay (>60 mm to 100 mm)	£27.30	£31.21	14%
Structural in-lay (>100 mm)	£40.14	£36.16	-10%
Planned patching	£32.51	£49.12	51%
Reconstruction	£78.91	·	N/A

#### **South Lanarkshire Council**



Family group comparison

		Relative Placing (1= lowest rate within the
Significant Treatment Types	No. of returns	group)
Thin in-lay (up to 60 mm)	9	4/9
Surface dressing	8	1/8
Planned patching	7	7/7
Moderate in-lay (>60 mm to 100 mm)	3	2/3
		2/8

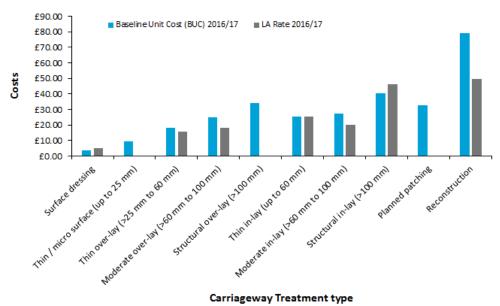
# Family Group: Semi Urban (8/9)

Local Authority PIN 8	040
-----------------------	-----

Stirling Council	Year	2016/17

Carriageway Treatment Types	Baseline Unit Cost (BUC) 2016/17	LA Rate 2016/17	% +/- of BUC
Surface dressing	£3.40	£5.11	50%
Thin / micro surface (up to 25 mm)	£9.25		N/A
Thin over-lay (>25 mm to 60 mm)	£18.28	£15.75	-14%
Moderate over-lay (>60 mm to 100 mm)	£24.86	£17.88	-28%
Structural over-lay (>100 mm)	£34.08		N/A
Thin in-lay (up to 60 mm)	£25.30	£25.45	1%
Moderate in-lay (>60 mm to 100 mm)	£27.30	£20.18	-26%
Structural in-lay (>100 mm)	£40.14	£46.29	15%
Planned patching	£32.51		N/A
Reconstruction	£78.91	£49.65	-37%

#### **Stirling Council**



Carriageway Treatment type

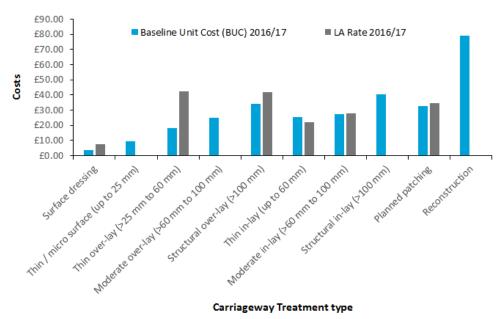
		Relative Placing (1= lowest rate within the
Significant Treatment Types	No. of returns	group)
Thin in-lay (up to 60 mm)	9	2/9
Surface dressing	8	5/8
Planned patching	7	N/A
Moderate in-lay (>60 mm to 100 mm)	3	3/3
Thin over-lay (>25 mm to 60 mm)	8	4/8

## Family Group: Semi Urban (9/9)

West Lothian Council	Year	2016/17

	Baseline Unit Cost (BUC)	LA Rate	% +/- of
Carriageway Treatment Types	2016/17	2016/17	BUC
Surface dressing	£3.40	£7.35	116%
Thin / micro surface (up to 25 mm)	£9.25		N/A
Thin over-lay (>25 mm to 60 mm)	£18.28	£42.11	130%
Moderate over-lay (>60 mm to 100 mm)	£24.86		N/A
Structural over-lay (>100 mm)	£34.08	£42.00	23%
Thin in-lay (up to 60 mm)	£25.30	£22.12	-13%
Moderate in-lay (>60 mm to 100 mm)	£27.30	£27.64	1%
Structural in-lay (>100 mm)	£40.14		N/A
Planned patching	£32.51	£34.47	6%
Reconstruction	£78.91		N/A

#### **West Lothian Council**



Carriageway Treatment type

Significant Treatment Types	No. of returns	Relative Placing (1= lowest rate within the group)
Thin in-lay (up to 60 mm)	9	5/9
Surface dressing	8	8/8
Planned patching	7	2/7
Moderate in-lay (>60 mm to 100 mm)	3	N/A
Thin over-lay (>25 mm to 60 mm)	8	8/8

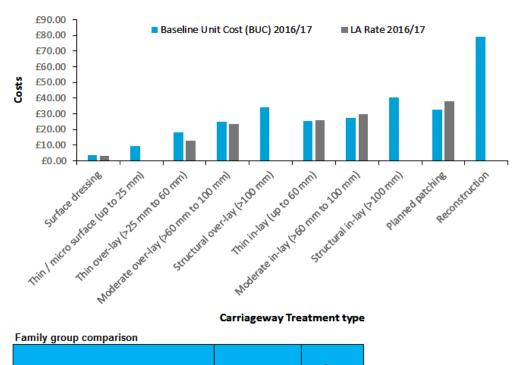
## Family Group: Urban (1/8)

Local Authority PIN	8087
---------------------	------

Clackmannanshire Council Year 2016/17	Clackmannanshire Council	Year	2016/17
---------------------------------------	--------------------------	------	---------

	Baseline Unit Cost (BUC)	LA Rate	% +/- of
Carriageway Treatment Types	2016/17	2016/17	BUC
Surface dressing	£3.40	£3.17	-7%
Thin / micro surface (up to 25 mm)	£9.25		N/A
Thin over-lay (>25 mm to 60 mm)	£18.28	£12.92	-29%
Moderate over-lay (>60 mm to 100 mm)	£24.86	£23.40	-6%
Structural over-lay (>100 mm)	£34.08		N/A
Thin in-lay (up to 60 mm)	£25.30	£25.67	1%
Moderate in-lay (>60 mm to 100 mm)	£27.30	£29.61	8%
Structural in-lay (>100 mm)	£40.14		N/A
Planned patching	£32.51	£38.01	17%
Reconstruction	£78.91		N/A

#### **Clackmannanshire Council**



**Carriageway Treatment type** 

		Relative Placing (1= lowest rate within the
Significant Treatment Types	No. of returns	group)
Thin in-lay (up to 60 mm)	6	5/6
Surface dressing	4	3/4
Planned patching	8	3/8
Moderate in-lay (>60 mm to 100 mm)	7	5/7
Thin over-lay (>25 mm to 60 mm)	6	2/6

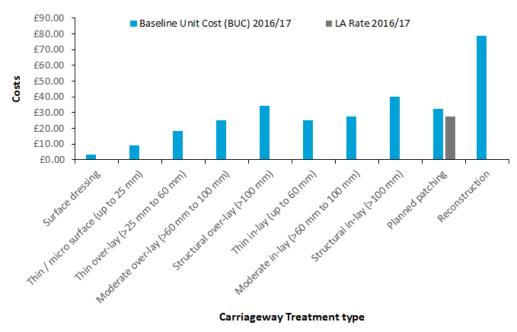
# Family Group: Urban (2/8)

Local Authority PIN 8014
--------------------------

East Dunbartonshire Council Year 2016/17
------------------------------------------

Carriageway Treatment Types	Baseline Unit Cost (BUC) 2016/17	LA Rate 2016/17	% +/- of BUC
Surface dressing	£3.40		N/A
Thin / micro surface (up to 25 mm)	£9.25		N/A
Thin over-lay (>25 mm to 60 mm)	£18.28		N/A
Moderate over-lay (>60 mm to 100 mm)	£24.86		N/A
Structural over-lay (>100 mm)	£34.08		N/A
Thin in-lay (up to 60 mm)	£25.30		N/A
Moderate in-lay (>60 mm to 100 mm)	£27.30		N/A
Structural in-lay (>100 mm)	£40.14		N/A
Planned patching	£32.51	£27.33	-16%
Reconstruction	£78.91		N/A

#### **East Dunbartonshire Council**



**Carriageway Treatment type** 

Significant Treatment Types	No. of returns	Relative Placing (1= lowest rate within the group)
Thin in-lay (up to 60 mm)	6	N/A
Surface dressing	4	N/A
Planned patching	7	2/7
Moderate in-lay (>60 mm to 100 mm)	7	N/A
Thin over-lay (>25 mm to 60 mm)	6	N/A

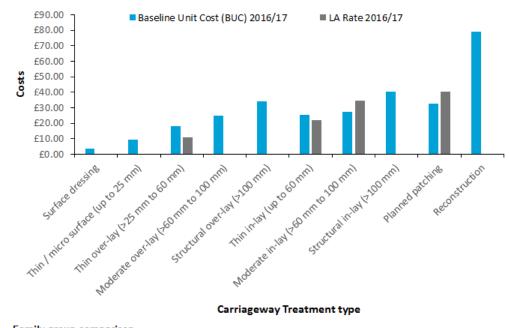
## Family Group: Urban (3/8)

Local Authority PIN	8137
---------------------	------

East Renfrewshire Council	Voor	2016/17
East Kenfrewshire Council	Year	2016/17

Carriageway Treatment Types	Baseline Unit Cost (BUC) 2016/17	LA Rate 2016/17	% +/- of BUC
Surface dressing	£3.40		N/A
Thin / micro surface (up to 25 mm)	£9.25		N/A
Thin over-lay (>25 mm to 60 mm)	£18.28	£10.61	-42%
Moderate over-lay (>60 mm to 100 mm)	£24.86		N/A
Structural over-lay (>100 mm)	£34.08		N/A
Thin in-lay (up to 60 mm)	£25.30	£21.99	-13%
Moderate in-lay (>60 mm to 100 mm)	£27.30	£34.72	27%
Structural in-lay (>100 mm)	£40.14		N/A
Planned patching	£32.51	£40.44	24%
Reconstruction	£78.91		N/A

#### **East Renfrewshire Council**



Significant Treatment Types	No. of returns	Relative Placing (1= lowest rate within the group)
Thin in-lay (up to 60 mm)	6	4/5
Surface dressing	4	N/A
Planned patching	8	5/8
Moderate in-lay (>60 mm to 100 mm)	7	6/7
Thin over-lay (>25 mm to 60 mm)	6	1/6

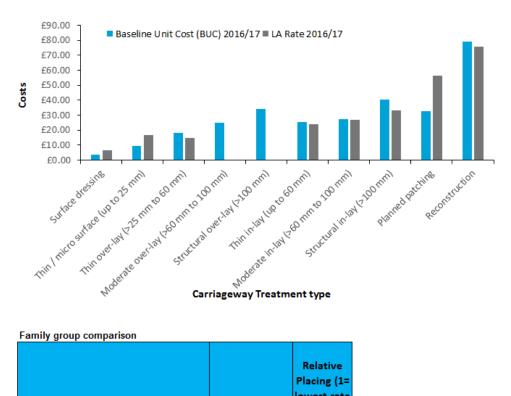
## Family Group: Urban (4/8)

Local Authority PIN	8071

Falkirk Council	Year	2016/17
I dikirk codileli	i cui	2010/17

Carriageway Treatment Types	Baseline Unit Cost (BUC) 2016/17	LA Rate 2016/17	% +/- of BUC
Surface dressing	£3.40	£6.69	97%
Thin / micro surface (up to 25 mm)	£9.25	£16.82	82%
Thin over-lay (>25 mm to 60 mm)	£18.28	£14.54	-20%
Moderate over-lay (>60 mm to 100 mm)	£24.86		N/A
Structural over-lay (>100 mm)	£34.08		N/A
Thin in-lay (up to 60 mm)	£25.30	£23.81	-6%
Moderate in-lay (>60 mm to 100 mm)	£27.30	£26.95	-1%
Structural in-lay (>100 mm)	£40.14	£32.93	-18%
Planned patching	£32.51	£56.40	74%
Reconstruction	£78.91	£75.46	-4%

#### **Falkirk Council**



Significant Treatment Types	No. of returns	Relative Placing (1= lowest rate within the group)
Thin in-lay (up to 60 mm)	6	2/5
Surface dressing	4	4/4
Planned patching	8	7/8
Moderate in-lay (>60 mm to 100 mm)	7	3/7
Thin over-lay (>25 mm to 60 mm)	6	4/6

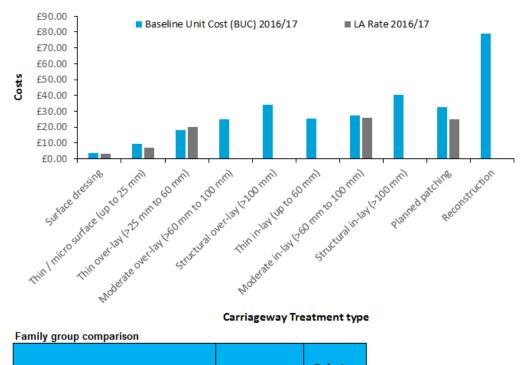
## Family Group: Urban (5/8)

Local Authority PIN	8060
---------------------	------

Inverclyde Council	Year	2016/17

	Baseline Unit Cost (BUC)	LA Rate	
Carriageway Treatment Types	2016/17	2016/17	% +/- of BUC
Surface dressing	£3.40	£2.92	-14%
Thin / micro surface (up to 25 mm)	£9.25	£6.78	-27%
Thin over-lay (>25 mm to 60 mm)	£18.28	£20.23	11%
Moderate over-lay (>60 mm to 100 mm)	£24.86		N/A
Structural over-lay (>100 mm)	£34.08		N/A
Thin in-lay (up to 60 mm)	£25.30		N/A
Moderate in-lay (>60 mm to 100 mm)	£27.30	£26.07	-5%
Structural in-lay (>100 mm)	£40.14		N/A
Planned patching	£32.51	£24.72	-24%
Reconstruction	£78.91		N/A

# **Inverclyde Council**



**Carriageway Treatment type** 

Significant Treatment Types	No. of returns	Relative Placing (1= lowest rate within the group)
Thin in-lay (up to 60 mm)	6	N/A
Surface dressing	4	2/4
Planned patching	8	6/8
Moderate in-lay (>60 mm to 100 mm)	7	3/7
Thin over-lay (>25 mm to 60 mm)	6	2/6

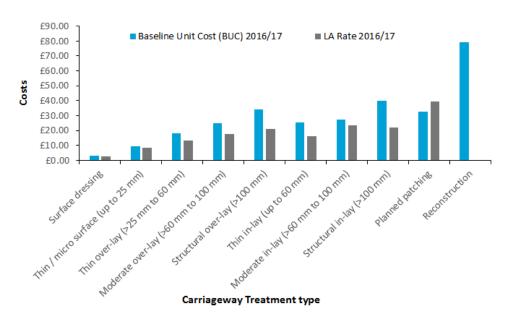
## Family Group: Urban (6/8)

Local Authority PIN	8121

North Lanarkshire Council	Year	2016/17

	Baseline Unit Cost (BUC)	LA Rate	% +/- of
Carriageway Treatment Types	2016/17	2016/17	BUC
Surface dressing	£3.40	£2.54	-25%
Thin / micro surface (up to 25 mm)	£9.25	£8.34	-10%
Thin over-lay (>25 mm to 60 mm)	£18.28	£13.52	-26%
Moderate over-lay (>60 mm to 100 mm)	£24.86	£17.83	-28%
Structural over-lay (>100 mm)	£34.08	£20.98	-38%
Thin in-lay (up to 60 mm)	£25.30	£16.31	-36%
Moderate in-lay (>60 mm to 100 mm)	£27.30	£23.35	-14%
Structural in-lay (>100 mm)	£40.14	£21.80	-46%
Planned patching	£32.51	£39.29	21%
Reconstruction	£78.91		N/A

#### North Lanarkshire Council



, , , , , , , , , , , , , , , , , , ,		Relative Placing (1= lowest rate within the
Significant Treatment Types	No. of returns	group)
Thin in-lay (up to 60 mm)	6	6/6
Surface dressing	4	3/4
Planned patching	8	3/8
Moderate in-lay (>60 mm to 100 mm)	7	6/7
Thin over-lay (>25 mm to 60 mm)	6	4/6

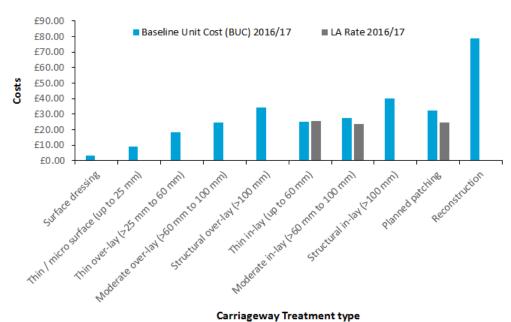
## Family Group: Urban (7/8)

Local Authority PIN	8036
---------------------	------

Renfrewshire Council	Vear	2016/17
Rentrewshire Council	Year	2010/1/

Carriageway Treatment Types	Baseline Unit Cost (BUC) 2016/17	LA Rate 2016/17	% +/- of BUC
Surface dressing	£3.40		N/A
Thin / micro surface (up to 25 mm)	£9.25		N/A
Thin over-lay (>25 mm to 60 mm)	£18.28		N/A
Moderate over-lay (>60 mm to 100 mm)	£24.86		N/A
Structural over-lay (>100 mm)	£34.08		N/A
Thin in-lay (up to 60 mm)	£25.30	£25.70	2%
Moderate in-lay (>60 mm to 100 mm)	£27.30	£23.57	-14%
Structural in-lay (>100 mm)	£40.14		N/A
Planned patching	£32.51	£24.80	-24%
Reconstruction	£78.91		N/A

#### Renfrewshire Council



**Carriageway Treatment type** 

		Relative Placing (1= lowest rate within the
Significant Treatment Types	No. of returns	group)
Thin in-lay (up to 60 mm)	6	1/6
Surface dressing	4	N/A
Planned patching	8	5/8
Moderate in-lay (>60 mm to 100 mm)	7	5/7
Thin over-lay (>25 mm to 60 mm)	6	N/A

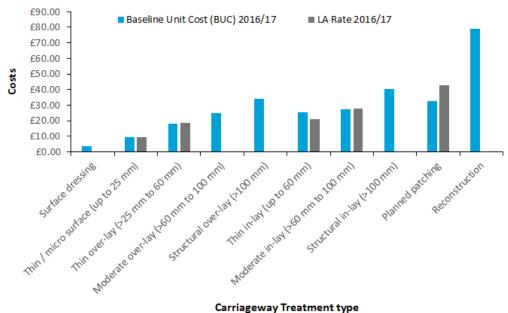
## Family Group: Urban (8/8)

Local Authority PIN	8057
---------------------	------

I	West Dunbartonshire Council	Year	2016/17

Carriageway Treatment Types	Baseline Unit Cost (BUC) 2016/17	LA Rate 2016/17	% +/- of BUC
Surface dressing	£3.40		N/A
Thin / micro surface (up to 25 mm)	£9.25	£9.25	0%
Thin over-lay (>25 mm to 60 mm)	£18.28	£18.59	2%
Moderate over-lay (>60 mm to 100 mm)	£24.86		N/A
Structural over-lay (>100 mm)	£34.08		N/A
Thin in-lay (up to 60 mm)	£25.30	£21.00	-17%
Moderate in-lay (>60 mm to 100 mm)	£27.30	£27.66	1%
Structural in-lay (>100 mm)	£40.14		N/A
Planned patching	£32.51	£42.55	31%
Reconstruction	£78.91		N/A

#### West Dunbartonshire Council



**Carriageway Treatment type** 

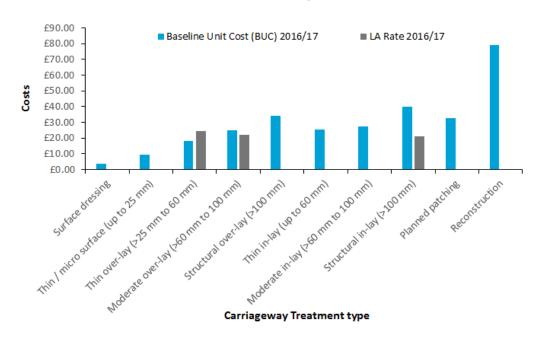
		Relative Placing (1= lowest rate within the
Significant Treatment Types	No. of returns	group)
Thin in-lay (up to 60 mm)	6	5/6
Surface dressing	4	N/A
Planned patching	8	7/8
Moderate in-lay (>60 mm to 100 mm)	7	1/7
Thin over-lay (>25 mm to 60 mm)	6	1/6

# Family Group: City (1/4)

Aberdeen City Council	Year	2016/17

Carriageway Treatment Types	Baseline Unit Cost (BUC) 2016/17	LA Rate 2016/17	% +/- of BUC
Surface dressing	£3.40		N/A
Thin / micro surface (up to 25 mm)	£9.25		N/A
Thin over-lay (>25 mm to 60 mm)	£18.28	£24.63	35%
Moderate over-lay (>60 mm to 100 mm)	£24.86	£21.83	-12%
Structural over-lay (>100 mm)	£34.08		N/A
Thin in-lay (up to 60 mm)	£25.30		N/A
Moderate in-lay (>60 mm to 100 mm)	£27.30		N/A
Structural in-lay (>100 mm)	£40.14	£20.83	-48%
Planned patching	£32.51		N/A
Reconstruction	£78.91		N/A

# **Aberdeen City Council**



Significant Treatment Types	No. of returns	Relative Placing (1= lowest rate within the group)
Thin in-lay (up to 60 mm)	3	N/A
Surface dressing	2	N/A
Planned patching	3	N/A
Moderate in-lay (>60 mm to 100 mm)	3	N/A
Thin over-lay (>25 mm to 60 mm)	3	2/3

# Family Group: City (2/4)

Local Authority PIN	8159
---------------------	------

Dundee City Council	Year	2016/17

Carriageway Treatment Types	Baseline Unit Cost (BUC) 2016/17	LA Rate 2016/17	% +/- of BUC
Surface dressing	£3.40		N/A
Thin / micro surface (up to 25 mm)	£9.25	£7.61	-18%
Thin over-lay (>25 mm to 60 mm)	£18.28	£11.20	-39%
Moderate over-lay (>60 mm to 100 mm)	£24.86		N/A
Structural over-lay (>100 mm)	£34.08		N/A
Thin in-lay (up to 60 mm)	£25.30	£26.51	5%
Moderate in-lay (>60 mm to 100 mm)	£27.30	£23.79	-13%
Structural in-lay (>100 mm)	£40.14		N/A
Planned patching	£32.51	£26.14	-20%
Reconstruction	£78.91		N/A

# **Dundee City Council**



**Carriageway Treatment type** 

		Relative Placing (1= lowest rate within the
Significant Treatment Types	No. of returns	group)
Thin in-lay (up to 60 mm)	3	2/3
Surface dressing	2	N/A
Planned patching	3	2/3
Moderate in-lay (>60 mm to 100 mm)	3	2/3
Thin over-lay (>25 mm to 60 mm)	3	3/3

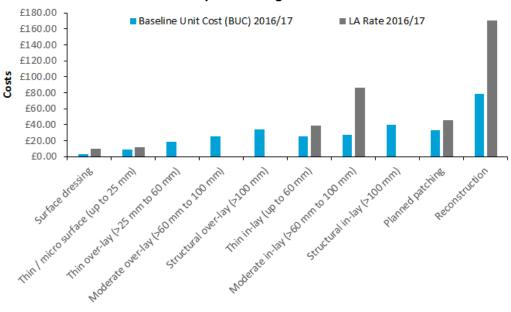
## Family Group: City (3/4)

Local Authority PIN
---------------------

	City of Edinburgh Council	Year	2016/17
ı	city of Euriburgii council	I Cui	2010/17

Carriageway Treatment Types	Baseline Unit Cost (BUC) 2016/17	LA Rate 2016/17	% +/- of BUC
Surface dressing	£3.40	£9.85	189%
Thin / micro surface (up to 25 mm)	£9.25	£12.15	31%
Thin over-lay (>25 mm to 60 mm)	£18.28		N/A
Moderate over-lay (>60 mm to 100 mm)	£24.86		N/A
Structural over-lay (>100 mm)	£34.08		N/A
Thin in-lay (up to 60 mm)	£25.30	£38.98	54%
Moderate in-lay (>60 mm to 100 mm)	£27.30	£86.18	216%
Structural in-lay (>100 mm)	£40.14		N/A
Planned patching	£32.51	£45.40	40%
Reconstruction	£78.91	£170.90	117%

#### City of Edinburgh Council



#### **Carriageway Treatment type**

Family group comparison

Significant Treatment Types	No. of returns	Relative Placing (1= lowest rate within the group)
Thin in-lay (up to 60 mm)	3	3/3
Surface dressing	2	N/A
Planned patching	3	3/3
Moderate in-lay (>60 mm to 100 mm)	3	3/3
Thin over-lay (>25 mm to 60 mm)	3	N/A

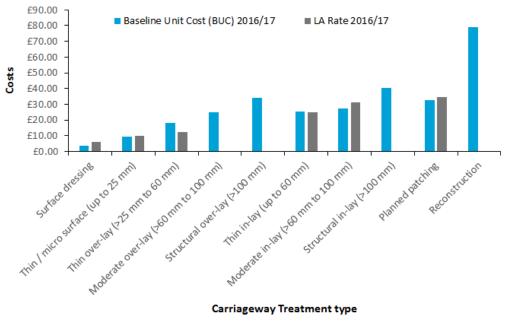
# Family Group: City (4/4)

Local Authority PIN	8016
---------------------	------

Glasgow City Council	Year	2016/17

Carriageway Treatment Types	Baseline Unit Cost (BUC) 2016/17	LA Rate 2016/17	% +/- of BUC
Surface dressing	£3.40	£5.95	75%
Thin / micro surface (up to 25 mm)	£9.25	£9.97	8%
Thin over-lay (>25 mm to 60 mm)	£18.28	£12.53	-31%
Moderate over-lay (>60 mm to 100 mm)	£24.86		N/A
Structural over-lay (>100 mm)	£34.08		N/A
Thin in-lay (up to 60 mm)	£25.30	£24.84	-2%
Moderate in-lay (>60 mm to 100 mm)	£27.30	£31.08	14%
Structural in-lay (>100 mm)	£40.14		N/A
Planned patching	£32.51	£34.66	7%
Reconstruction	£78.91		N/A

#### **Glasgow City Council**



**Carriageway Treatment type** 

Family group comparison

		Relative Placing (1= lowest rate within the
Significant Treatment Types	No. of returns	group)
Thin in-lay (up to 60 mm)	3	1/3
Surface dressing	2	N/A
Planned patching	3	1/3
Moderate in-lay (>60 mm to 100 mm)	3	1/3
Thin over-lay (>25 mm to 60 mm)	3	1/3

Appendix B Questionnaire Template

# Appendix B: Questionnaire Template

# Road Asset Management Data Template Guidance Tool - Survey & Questionnaire

As part of our research into cost benchmarking aimed at establishing baseline unit costs, we are reviewing the guidance provided with the Road Asset Management (RAM) data template. We would like to know your experience and perspectives when using the APSE RAM data Template tool.

Your input is valuable to us; please complete this short survey to help us improve the accuracy of our data analysis and reporting.

ana	alysis and reporting.	
Use	e: to provide responses to the qu	estions/ statements, as applicable.
1.	I find the RAM guidance clear, concise,	and relevant.
	Agree	Other comments:
	Tend to Agree	
	Neither agree nor disagree	
	Tend to disagree	
	Disagree	
2.	I understand the SCOTS performance required and the relevant guidance no	indicators, the priority flagging, supplementary information tes provided.
	Agree	Other comments:
	Tend to Agree	
	Neither agree nor disagree	
	Tend to disagree	
3.	Disagree I find the hyperlinks useful and the info	ormation helpful.
	Agree	Other comments:
	Tend to Agree	
	Neither agree nor disagree	
	Tend to disagree	
	Disagree	

4.	I. I am always notified when the RAM template is updated.		
	Agree	Other comments:	
	Tend to Agree		
	Neither agree nor disagree		
	Tend to disagree		
_	Disagree	and with sock and to	
5.	I find that my usage of the tool is impro	ved with each update.	
	Agree	Other comments:	
	Tend to Agree		
	Neither agree nor disagree		
	Tend to disagree		

# Carriageway Treatment types (Guidance Notes)

Guidance Note	Treatment type	Question/ Statement	Response
11.1	Surface dressing	<ul> <li>Are you including base patching costs?</li> <li>Are you including costs for lane closures on dual carriageways?</li> </ul>	Yes No
		I think the treatment parameters are appropriate	Agree Tend to Agree Neither agree nor disagree Tend to disagree Disagree
		Other comments:	
11.2	Thin/ micro surface (up to 25 mm)	<ul> <li>Are you including the area of heavy duty slurry seals?</li> <li>Are you including costs for lane closures on dual carriageways?</li> </ul>	Yes No
		I think the treatment parameters are appropriate	Agree Tend to Agree Neither agree nor disagree Tend to disagree Disagree
		Other comments:	

Guidance Note	Treatment type	Question/ Statement	Response
12.1	Carriageway treatment (thin over- lay > 25 mmm to 60 mm)	<ul> <li>Are you entering the total length of overlay of existing surfacing course?</li> <li>Are you including costs where only the channel is scarified?</li> </ul>	Yes No
		I think the treatment parameters are appropriate	Agree Tend to Agree Neither agree nor disagree Tend to disagree Disagree
		Other comments:	
12.2	Carriageway treatment (moderate over-lay > 60 mm to 100 mm)	<ul> <li>Are you entering the total length where a new binder course and surface overlay course have been applied?</li> <li>Are you including base patching costs?</li> </ul>	Yes No
		I think the treatment parameters are appropriate	Agree Tend to Agree Neither agree nor disagree Tend to disagree Disagree
		Other comments:	

Guidance Note	Treatment type	Question/ Statement	Response
12.3	Carriageway treatment (structural overlay > 100 mm)	<ul> <li>Are you including structural strength elements of the carriageway construction?</li> <li>Are you including base patching costs?</li> </ul>	Yes No
		I think the treatment parameters are appropriate	Agree Tend to Agree Neither agree nor disagree Tend to disagree Disagree
		Other comments:	
13.1	Carriageway treatment (thin in-lay up to 60 mm)*	Are you including costs for any necessary minor reconstruction patching/ regulation?      I think the treatment parameters are appropriate	Agree Tend to Agree Neither agree nor disagree Tend to disagree
		Other comments:	Disagree

Guidance Note	Treatment type	Question/ Statement	Response
13.2	Carriageway treatment (moderate in-lay > 60 mm to 100	Are you including replacement of binder course layer?	Yes No
	mm)	I think the treatment parameters are appropriate	Agree Tend to Agree Neither agree nor disagree Tend to disagree Disagree
		Other comments:	
13.3	Carriageway treatment (structural in-lay >100 mm)	Are you including structural strength elements of the carriageway?	Yes No
		I think the treatment parameters are appropriate	Agree  Tend to Agree  Neither agree nor disagree  Tend to disagree  Disagree
		Other comments:	

Guidance Note	Treatment type	Question/ Statement	Response
58.1	Planned patching (carriageways)	<ul> <li>Are you including costs for reactive maintenance or work related to other schemes like reconstruction/ resurfacing?</li> </ul>	Yes No
		I think the treatment parameters are appropriate.  Other comments:	Agree Tend to Agree Neither agree nor disagree Tend to disagree Disagree
14.1	Reconstruction	<ul> <li>Are you including areas of full depth insitu recycling?</li> </ul>	Yes No
		I think the treatment parameters are appropriate.	Agree Tend to Agree Neither agree nor disagree Tend to disagree Disagree
		Other comments:	
Are you including the following costs in your unit costs?			
2. Tra	liminary costs  ffic Management  ntract/ direct costs	Comments:	



Thank you.

Appendix C Detailed Feedback from Questionnaire

# Appendix C: Detailed Feedback from Questionnaire

# Detailed feedback from the respondents on guidance notes is summarised in Appendix Table 1.

Appendix Table 1: Detailed comments from respondents based on questions asked in the questionnaire

Respondent	General comments on RAMDT guidance notes and updates to template	Comments on Guidance notes for carriageway treatment types
<ul> <li>Stuart Young (Technical Officer)</li> <li>Aberdeen City Council</li> <li>Family Group 5 (City)</li> </ul>	<ul> <li>Some of the newly added fields were not properly explained in the 2016/17 template (Street lighting LAMSPP-LPMSRO).</li> <li>Most of the changes have been easy to understand. Improvements could also be attributed to my better understanding of the template with each submission.</li> </ul>	<ul> <li>Don't tend to carry out thin over-lay treatments.</li> <li>Don't carry out structural overlays</li> <li>Don't carry out reconstruction work</li> </ul>
Bill Peterson (Roads QS) & Neil     Hutcheson (Team leader Network)     Shetland Islands Council     Family Group 2 (Island)		<ul> <li>Don't carry out surface dressing treatments</li> <li>Don't carry out thin/ micro surface treatments</li> <li>Don't carry out any reconstruction involving full depth insitu recycling.</li> </ul>
Bill Lennox (Roads Quality & Resources Manager) Aberdeenshire Council Family Group 1 (Rural)	Could the guidance page be edited to run sequentially?	<ul> <li>Sometimes difficult to separate which patching is advance prep work for surface dressing as patched/ prepped sites could sit for more than one year before being dressed (as budgets/ competing sites change).</li> <li>The definitions of planned, reactive and routine when relating to patching are confusing and a bit contradictory. Clearer definitions would help.</li> <li>We do a lot of edge reconstruction and whether this is reconstruction or planned patching is unclear. I think there is a typo in the guidance note (planing not planning)</li> </ul>
<ul> <li>Donald Scott (Roads&amp; Bridges Asset Team leader)</li> <li>Scottish Borders Council</li> <li>Family Group 1 (Rural)</li> </ul>	Some of the guidance notes can be difficult to understand and lacking in clarity. It is only when we have our family group meetings when the group discussion can assist in providing greater clarity.	<ul> <li>We don't have any dual carriageways</li> <li>We don't carry out micro surfacing works</li> <li>We include for the scarifying of the end joints and any other localised areas requiring scarifying. (REF: Thin overlay)</li> <li>I would include any Rhino Patching if we programmed this for the year. (REF: Planned patching unit costs)</li> <li>We would include all contract associated costs except any staff costs associated with the procurement, design or supervision.</li> </ul>

Respondent	General comments on RAMDT guidance notes and updates to template	Comments on Guidance notes for carriageway treatment types
<ul> <li>Elizabeth Maciver (Senior Engineer - Asset Management)</li> <li>Highland Council</li> <li>Family Group 1 (Rural)</li> </ul>	<ul> <li>Some of the information asked for is useful but some of it is either unobtainable (and never will be) or does not appear to be useful as a performance measure. We cannot always compare Councils with each other as data is collected in different ways (or not at all).</li> <li>I don't think all of the explanation notes are clear. It has helped to have the performance group meeting where queries can be raised. However, some feedback has not been actioned and some guidance notes on the APSE/SCOTS spreadsheet have not been changed.</li> <li>I look for updates on KHub but I don't think we are always notified if errors are found.</li> <li>There is so much data required to complete this that each update takes the same amount of time. I also have to create my own additional spreadsheets as the SCOTS ones do not cover everything. Although I see there is now a new template for surfacing projects, etc.</li> <li>I would prefer to go back to the simpler performance sheet we had under SCOTS as trying to get people to complete the current spreadsheet is challenging. It is set out in an unfriendly way and is too complicated.</li> <li>It would also be beneficial to be able to put totals in where we have data, rather than trying to split it up into figures we will never have.</li> <li>We also think it would be beneficial to record the tonnage of material used.</li> </ul>	<ul> <li>Minor patching costs, not machine inlay, included in surface dressing costs.</li> <li>Should include type of SD and whether or not ancillaries like lining are included.</li> <li>Consideration should be given as to whether regulating course is included in thin overlay treatments.</li> <li>I think we should also define the type of material used, e.g. between HRA and others. (REF: Moderate overlay)</li> <li>It may be prudent to check if the same depth of material removed is put back.(REF: Moderate inlay treatment)</li> <li>We have put our recycling figures in here as there is nowhere else to record them on the spreadsheet. We think they should be separated out. (REF: Reconstruction)</li> </ul>
Gregory Walker (Corporate Asset Management Officer) & Willie Mahoney (Senior Engineer)     Perth & Kinross Council     Family Group 1 (Rural)		<ul> <li>Base Patching not included as work not always done in same year as dressing, and often patching work done as part of a bigger project. (REF: surface dressing)</li> <li>This depth is seldom used except where reconstruction required. (REF: Structural overlay)</li> <li>We would consider thin inlay from 25-40mm.</li> <li>We would tend to suggest that a thin overlay would be 25-40 mm only. However, we do record 25-60 mm.</li> <li>We would consider moderate inlay to be 40 to 80mm</li> <li>We use some retread and other in depth recycling (75-150mm) processes in lieu of reconstruction. We asked for advice and have been told to record these processes as structural inlay.</li> <li>Client costs not included in any of the rates. DLO costs are included as all work done on tendered rates which include DLO supervision/admin and overheads.</li> </ul>

Respondent	General comments on RAMDT guidance notes and updates to template	Comments on Guidance notes for carriageway treatment types
<ul> <li>Neil Watson (Lead Professional - Road Asset Management)</li> <li>Fife Council</li> <li>Family Group 3 (Semi Urban)</li> </ul>	<ul> <li>Why are overheads separated for some asset types such as carriageways and footways etc. but are not separated for Traffic Management Systems and Street Furniture?</li> <li>The financial Summary tab pulls through data from both the Financial Input sheet and individual asset sheets – is this double entry which could be removed?</li> </ul>	For surface dressing, we patch one year and surface dress the next year.
	WE provide notes on assumptions or interpretation we have made when completing some items in the form. Are these reviewed along with comments from other authorities to find any improvements that can be made to the form?	
Mark Rankine (Roads Operations & Asset Manager)		Why would you include base patching for an overlay item? Would this then make it an inlay (REF: moderate overlay)
Midlothian Council		Don't use thin/micro surface treatments
Family Group 3 (Semi Urban)		<ul> <li>Patching should be recorded separately to allow comparison of treatment costs (REF: surface dressing)</li> </ul>
Kenneth Brown (West Lothian	The only costs that we have readily available are the total costs for	Don't carry out structural overlay treatments
Council)	schemes. Our costing system does not allow individual schemes to be	Don't carry out any thin/ micro surface treatments
West Lothian Council	broken down.	
Family Group 3 (Semi Urban)		
Ewan Hogg (Asset Management Officer)	• Some of the guidance notes could be more concise. Some notes are lengthy and it would be easy to overlook key pieces of information.	
Falkirk council		
Family Group 4 (Urban)		
Brenda McDonald (Supervisory Officer)	Some of the guidance could perhaps be clearer regarding what items are to be included in costs. Aware	Works are carried out by contractor so all costs are included in the contract. Pre-patching and lining are also included although not in the
Inverclyde council		contract (REF: Surface dressing & thin/ micro surface treatments)
Family Group 4 (Urban)		<ul> <li>Don't tend to carry out moderate and structural overlay treatments.</li> <li>We do not tend to carry out insitu recycling on the small number of jobs we</li> </ul>
		carry out. (REF: Reconstruction).
		• design and contract preparation costs are not included in the unit costs.

Respondent	General comments on RAMDT guidance notes and updates to template	Comments on Guidance notes for carriageway treatment types
<ul><li> John Scougall (Senior Engineer)</li><li> North Lanarkshire Council</li></ul>	some references to Parish Council for example are not concise/ clear/ relevant	Going forward it is proposed to include Preparatory Patching in surface dressing unit costs
Family Group 4 (Urban)	It is assumed we are notified through the Working Group about updates to the RAM tool	Currently do not use Slurry Sealing. Tend to use Nimpactocote (REF: Thin micro surface)
		Normally this would be a 50 mm Overlay therefore no Binder course and is reported per scheme (REF: Moderate overlay)
		Generally maximum 110 mm 50/60 Therefore no Base (REF: structural overlay)
		This would generally be a plane off 70mm , Regulate then 50mm surface course (REF: Moderate Inlay)
		This would generally be a 110mm Inlay (REF: Structural inlay)
		Currently do not utilise insitu recycling (REF: reconstruction)
		All Routine works are carried out by Contracting Partner and include     Preliminaries. Tendered works include Preliminaries within Rates
		All Routine works are carried out by Contracting Partner and include Traffic Management. Tendered works include Traffic management
		No DLO therefore all costs are Direct Costs